

# How we will regulate student outcomes Revised condition B3

Jack Smith
Head of Student Outcomes and Pathways

Follow us on Twitter @officestudents

### What we will cover today

- Focus on implementation
- The revised condition
- Prioritisation
- · What this would mean in practice: engagement and assessment.
- Data dashboards
- Further resources



### Revised Condition B3 – effective 3 October 2022

B3.3 Without prejudice to the principles and requirements provided for by any other condition of registration and the scope of B3.1, the provider must deliver positive outcomes for students on its **higher education courses**.

B3.4 For the purposes of this condition, delivering positive outcomes means that either:

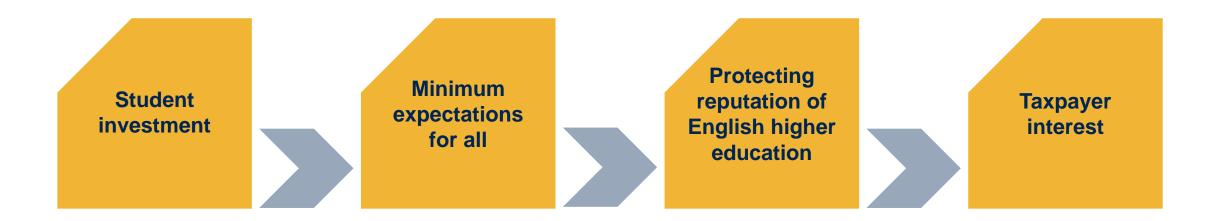
- a. in the OfS's judgement, the **outcome data** for each of the **indicators** and **split indicators** are at or above the relevant **numerical thresholds**; or
- b. to the extent that the provider does not have **outcome data** for each of the **indicators** and **split indicators** that are at or above the relevant **numerical thresholds**, the OfS otherwise judges that:
  - i. the provider's **context** justifies the **outcome data**; and/or
  - ii. this is because the OfS does not hold any data showing the provider's numerical performance against the **indicator** or **split indicator**; and/or
  - iii. this is because the OfS does hold this data but the data refers to fewer than the minimum number of students.

Above threshold – no further action

Below threshold – consideration of provider context



# Why this is important





## **Expected timeline**



Publish data and final thresholds

- completed



#### November

- Publish prioritisation criteria
- Begin notifying prioritised providers
- Engagement with OfS commences

#### **October**

Initial and ongoing condition effective from 3 October

#### **Early 2023**

- Provisional decisions published
- Representations
- Final decisions



# Prioritisation – our approach

#### **Categories**


- Outcome measures, modes and levels of study we wish to prioritise
- Any focus on split indicators e.g. subjects, student characteristics or other themes
- Number of cases to include in an assessment cycle

#### **Providers**

- Number of students affected by below threshold performance in prioritised categories
- Distance from threshold in prioritised categories
- Statistical certainty
- Number of indicators / split indicators below threshold but not in prioritised categories



# **Question and answers**





# What would this mean in practice


Engagement and assessment

## Overview of process (RA20)

Selection and scope of assessment.

#### Then four step process:

- 1. Using the OfS's existing information
- 2. Engaging with a provider
- 3. Making provisional decision
- 4. Final decision





# What this means in practice

#### Informing selected providers

- We will write to provider's accountable officer
- Tell provider the scope of assessment and the outcomes of our assessment of existing OfS information.







# What this means in practice

#### **Engaging with a provider**

- Normally a four-week timescale
- Providers invited to submit relevant information which may justify performance below a threshold
- May result in conclusion of activity or provisional decision.



# Considering context – examples in RA20

#### **Historical performance**

- Benchmark values
- Factors outside a provider's control
- Particular course or profession attributes

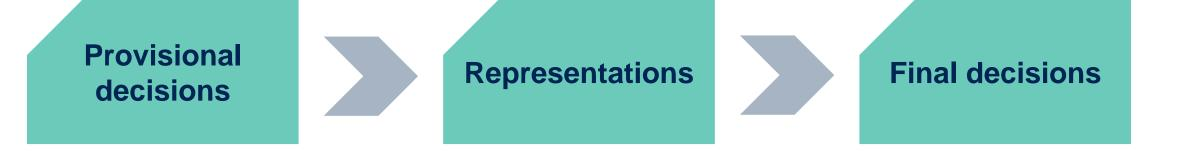
#### **Provider actions**

- Is the course still running?
- Actions a provider has already taken to improve its performance
- Provider's plans to improve its performance



## What this means in practice

Decision making – provisional and final





# The regulatory interventions

**Specific ongoing condition Monetary penalty Suspension** 3 Vary / revoke authorisation for degree awarding powers 4 **Deregistration** 5



# What this means in practice


#### **Providers not selected**

- No formal engagement with OfS for this assessment cycle
- Consider how to engage with the data internally
- Have regard to contextual considerations of action taken by providers.





# **Question and answers**





# Resources and information

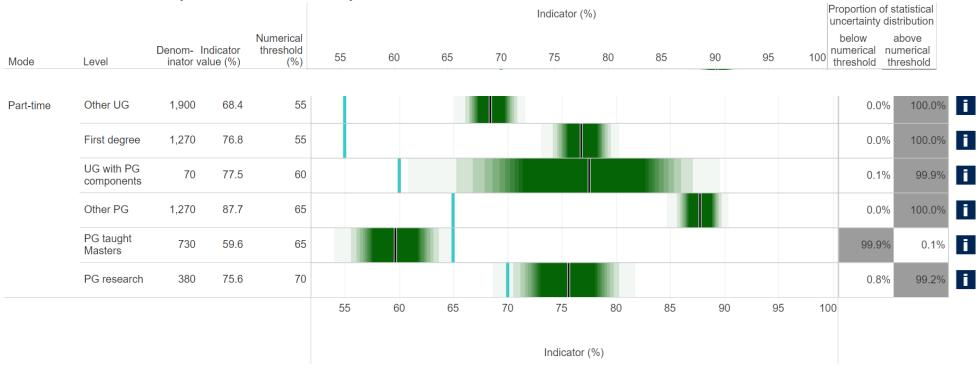
#### **Provider dashboard**

Performance below a numerical threshold does not mean that a provider is not meeting the OfS's minimum expectations. We only make a judgement that a provider is not compliant only after considering the context in which it is operating. This means that we may find that a provider with performance below a numerical threshold is delivering positive outcomes for its students. We have not yet made any judgements relating to this provider.

**Continuation** Completion Progression

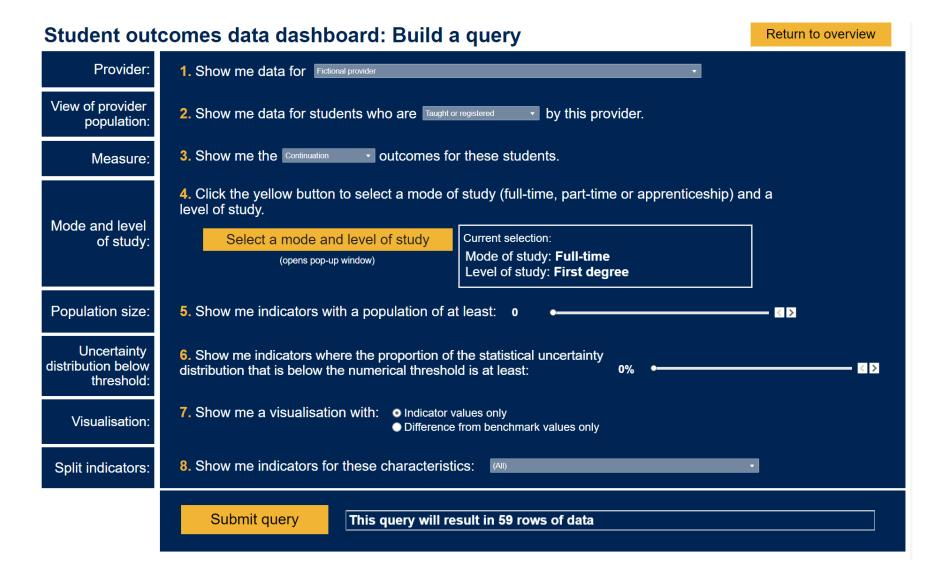
#### Fictional provider (Taught or registered students)

Continuation outcomes by mode and level of study



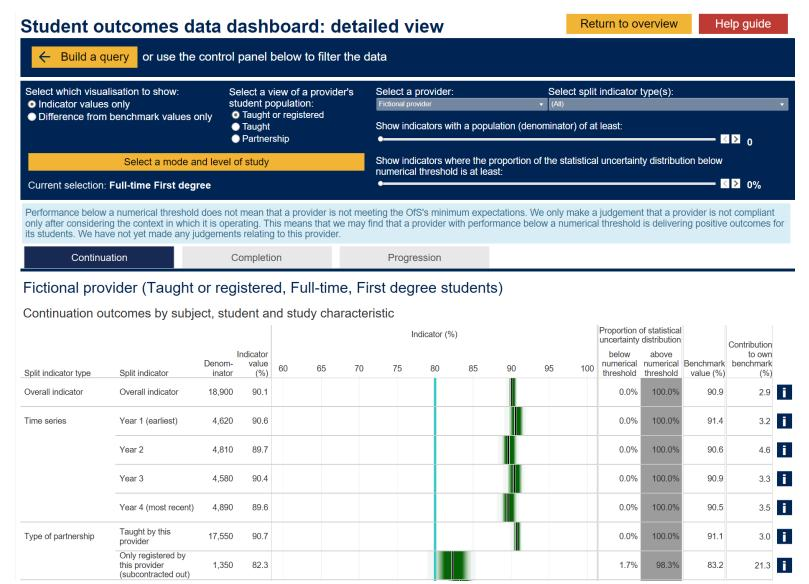


# **Understanding the data**





# Understanding the data





## **Understanding the data – size and shape**



#### \*All OfS registered providers

This sheet shows a summary of student numbers at \*All OfS registered providers in each year between 2017-18 and 2020-21.

The profile of student numbers can be considered for different cohorts (entrants, qualifiers or all students) as both counts and percentages.

Please use the filters provided to choose the information you want to look at. Counts are rounded to the nearest 10, percentages are calculated from unrounded numbers before being shown to 1 decimal place.

Number of students in each breakdown of mode and level of study, by student and course characteristics

Student or course characteristic		Full-time undergraduates	Part-time undergraduates	Apprenticeship undergraduates	Full-time postgraduates		Apprenticeship postgraduates
Course length	1 year	40,410	8,450	1,100	233,290	26,450	340
	2 years	52,270	26,240	15,620	90,750	76,620	6,840
	3 years or more	1,371,140	174,320	31,600	75,490	80,850	7,130
	Less than 1 year	340	3,010	240	10	2,490	40
Course type	First degree with integrated foundation year	153,800	[N/A]	[N/A]	[N/A]	[N/A]	[N/A]
OfS funding status	Not recognised for OfS funding purposes	4,420	9,620	6,020	80	60	[DPL]
	Recognised for OfS funding purposes	1,459,750	202,400	42,540	399,470	186,360	14,350
Subject of study	Agriculture, food and related studies	10,930	730	410	1,700	1,270	10
(detailed)	Allied health	43,380	11,770	2,200	12,230	10,830	320
	Architecture, building and planning	26,060	5,110	5,090	11,500	5,680	440
	Biosciences	39,620	2,480	140	9,620	2,210	20
	Business and management	260,680	27,300	10,970	91,630	25,210	9,690
	Chemistry	14,150	390	210	4,260	170	[DPL]



# Other resources

Regulatory advice 20: Regulating student outcomes (officeforstudents.org.uk)

Indicator descriptions and definitions

#### Contact us:

Regulation@officeforstudents.org.uk Providermetrics@officeforstudents.org.uk





# Thank you for listening

#### **Copyright** ©

The copyright in this presentation is held either by the Office for Students (OfS) or by the originating authors. Please contact info@officeforstudents.org.uk for further information and re-use requests.